


#### MOBILE ANTENNAS

Presented To the Ogden Amateur Radio Club

Prepared by Eugene Morgan (WB7RLX)

(Delivered March 20, 2021)





- WHY OPERATE MOBILE?
- MOBILE ETIQUETTE & LOGGING
- TYPES OF MOBILE ANTENNAS WHICH IS BEST?
- MOBILE ANTENNA PERFORMANCE BEST PRACTICES
- MOBILE INSTALLATION CONSIDERATIONS
- WORK SHOP ANTENNA MEASUREMENT TESTING





- GATHER ROAD CONDITIONS
- STAY IN TOUCH WITH FAMILY & FRIENDS
- STAY IN TOUCH WITH OTHER HAMS

  (BEEHIVE NET, HIGH NOON NET, HAM &
  EGGS NET)
- EMERGENCY PREPAREDNESS!
- AND IT'S FUN!





#### MOBILE ETIQUETTE & LOGGING

- PAY ATTENTION TO THE ROAD!
- IS IT LEGAL TO TALK ON THE RADIO WHILE MOBILE? LAWS VARY See:
  - HTTP://WWW.ARRL.ORG/FILES/FILE/REGULATORY/MOBILE%20ARS%20POLICY% 202014%20OCTOBER.PDF"
- WHEN OPERATING HF MOBILE IDENTIFY YOURSELF AS OPERATING "MOBILE" IF MOVING OR "PORTABLE" IF STATIONARY (WB7RLX/PORTABLE) WE TYPICALLY DON'T DO THIS WHEN OPERATING ON UHF/VHF FREQUENCIES
- PAY ATTENTION TO THE ROAD!
- GIVE MOBILE HF STATIONS PRIORITY
- DID I MENTION PAY ATTENTION TO THE ROAD!



- SHOULD I LOG MY QSO'S IT'S REALLY UP TO YOU?
- IF YOU DO LOG YOU NEED TO RECORD THE FOLLOWING INFORMATION:
  - 1. CALL SIGN
  - 2. UTC TIME AND DATE OF QSO
  - 3. FREQUENCY
  - 4. SIGNAL REPORTS (RST)
  - 5. MODE (SSB, CW, DIGITAL?)



### TYPES OF MOBILE ANTENNAS — WHICH IS THE RIGHT ONE FOR YOU?

- THERE ARE ALL KINDS OF MOBILE ANTENNAS
   TODAY LOOK AT ANY OF THE CATALOGS
   FROM HRO OR DX ENGINEERING!
- THERE'S BASE LOADED, TOP LOADED, CENTER
  LOADED, SHORT ANTENNA'S, LONG ANTENNAS,
  STILL LONGER ANTENNA'S. THERE'S TUNABLE
  ANTENNA'S SUCH AS THE SCREWDRIVER VARIETY
  OR THE ANTENNA'S WITH TAP'S LIKE THE
  OUTBACKER. THE VARIETY SEEMS ENDLESS AND
  CONFUSING! TAKE COMFORT IT IS!






WHICH IS THE BEST RIGHT ONE (FOR YOU)?

• DEFINE YOUR OPERATING PRIORITIES:

- PERFORMANCE
- EMERGENCY
- HF
- UHF/VHF
- GMRS, MURS





- IDENTIFY YOUR CONSTRAINTS:
  - FINANCIAL
  - PHYSICAL
  - AESTHETICS
  - OTHER?





RESIST ANECDOTAL PERFORMANCE CLAIMS –
 MAKE BUYING DECISIONS BASED ON ACTUAL
 DATA:

- CONSIDER GAIN INFORMATION WHEN AVAILABLE FOR UHF/VHF ANTENNAS
- CONSIDER THE ANTENNA'S PHYSICAL PROPERTIES
   AND HOW THEY MAP TO PERFORMANCE BEST
   PRACTICES

#### MOBILE ANTENNA PERFORMANCE BEST PRACTICES

- LONGER IS BETTER
- COILS AND TRAPS REDUCE EFFICIENCY
- IF YOU MUST USE A SHORTING TECHNIQUE: TOP LOADING OR CENTER LOADING IS USUALLY BETTER THAN BASE LOADING
- FOR UHF/VHF HIGHER IS BETTER
- SEE QST ARTICLE "A COMPARISON OF HF MOBILE ANTENNA DESIGNS" (QST Nov, 2007, Page 30)

#### MOBILE INSTALLATION CONSIDERATIONS

- A SOLID GROUND TO THE VEHICLE FRAME OR BODY DON'T ASSUME TEST IT! (MAG MOUNTS EXCLUDED)
- PROTECT COAXIAL CABLE FROM CHAFFING
- USE DIELECTRIC GREASE IN ALL EXTERNAL COAXIAL FITTINGS
- SEAL ALL EXTERNAL COAXIAL FITTINGS WITH VULCANIZING (RUBBERIZED) TAPE
   THEN WRAP WITH GOOD QUALITY VINYL ELECTRICAL TAPE
- FOR UHF/VHF ANTENNAS, MOUNT YOUR ANTENNA AS HIGH AS YOU CAN
- MAKE SURE YOU RUN THE RIGHT SIZE WIRE FOR YOUR RADIO. #10 IS RECOMMENDED FOR 100 WATT RADIOS.



- ANSWER: IT DEPENDS ON YOUR OPERATING PRIORITIES AND YOUR ANTENNA (The answer is NO for UHF/VHF Antennas)
- HF MOBILE ANTENNAS TEND TO BE VERY NARROW BANDED. A
  TUNER DOES PROVIDE MORE OPERATING FLEXIBILITY.







NMO MOUNT SET IN RACK
OR MIRROR MOUNT
BRACKET

Typically used for UHF/VHF Antennas



BALL MOUNT WITH 3/8 ANTENNA STUD MOUNT

Typically used for HF Antennas



UHF MOUNT SET IN A BRACKET FOR DODGE RAM

Typically used for HF, UHF/VHF Antennas



3/8 STUD MOUNT


Typically used for HF Antennas





LIP MOUNT WITH A UHF ANTENNA MOUNT. ALSO AVAILABLE WITH NMO ANTENNA MOUNT

Typically used for UHF/VHF Antennas



TRIPLE MAGNET MOUNT WITH A 3/8" ANTENNA STUD MOUNT. ALSO AVAILABLE WITH NMO OR UHF MOUNT

Typically used for larger Antennas both HF and UHF/VHF



THRU GLASS MOUNT

Typically used for UHF/VHF & Cell Phone Antennas



#### MOBILE ANTENNA WORK SHOP

- **GOAL**: WE WILL ATTEMPT TO MEASURE THE FIELD STRENGTH OF SEVERAL ANTENNAS AT A FIXED POWER OUTPUT OF 10 WATTS AT A FIX DISTANCE FROM THE REFERENCE ANTENNA.
- **METHODOLOGY:** WE WILL SET UP A FIELD STRENGTH METER A FIXED DISTANCE FROM A DESIGNATED PARKING STALL. WE WILL USE A REFERENCE ANTENNA AND SET THE FS METER TO 50% SCALE WHILE TRANSMITTING A 10 WATT SIGNAL.
- WE WILL HAVE EACH PARTICIPANT PARK THEIR VEHICLE IN THE DESIGNATED PARKING SPOT AND SET THEIR RADIO TO 10 WATTS AND TRANSMIT ON 28.385 AM WHILE WE MEASURE THE ANTENNA'S RESPECTIVE FIELD STRENGTH.
- WE WILL PROVIDE THE RESULTS IN THE APRIL NEWS LETTER.